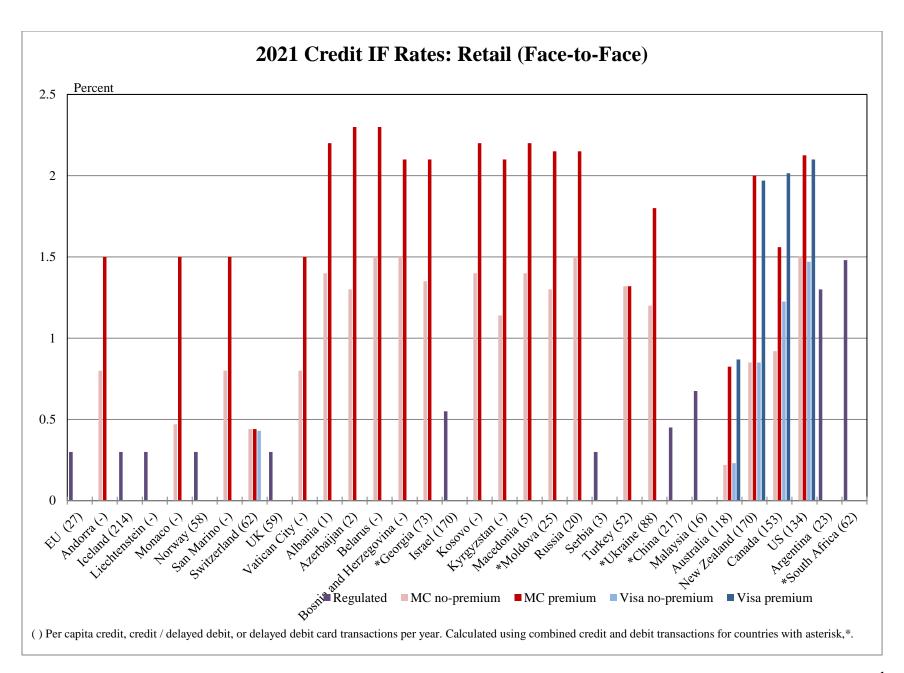
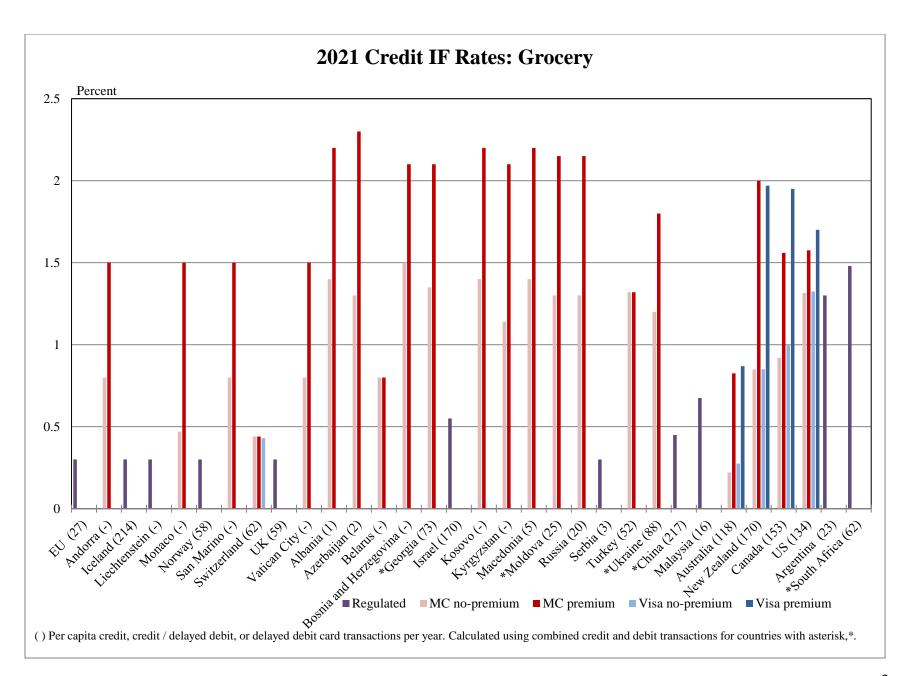
Credit and Debit Card Interchange Fees in Various Countries August 2021 Update

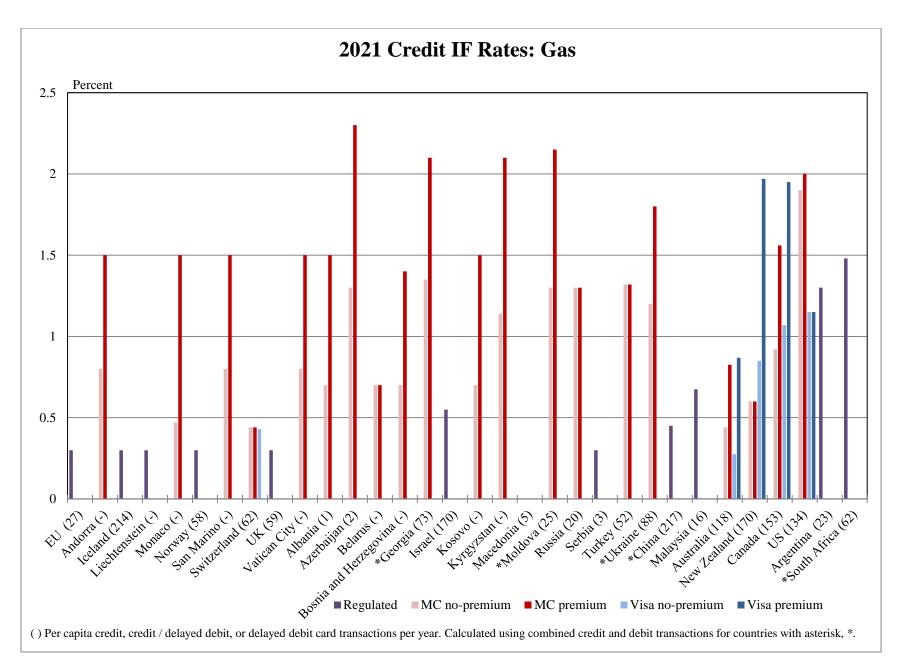
Payments System Research[†]

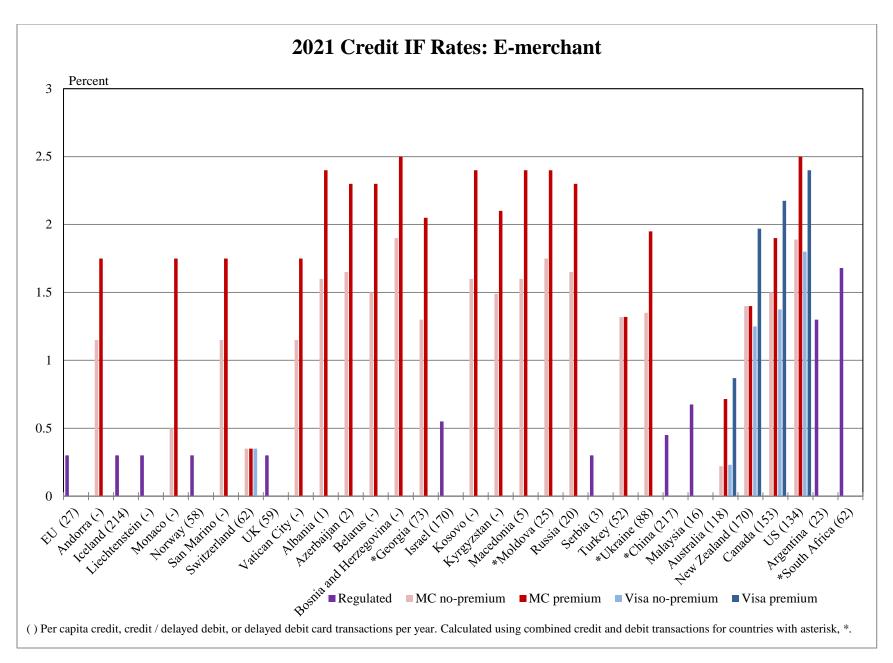
Federal Reserve Bank of Kansas City

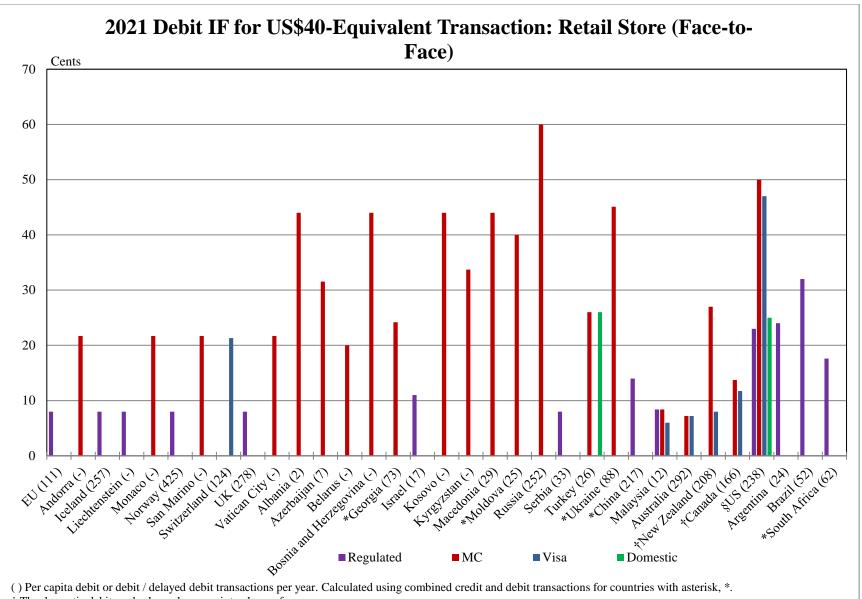
[†] Fumiko Hayashi, Payments Policy Advisor and Economist, and Vanessa Nimmo, Analyst, compiled this update. The original charts appeared in Hayashi, Fumiko, 2010. "Payment Card Interchange Fees and Merchant Service Charges – An International Comparison," *Lydian Payments Journal*, 1(3): 6-22.











⁽⁾ Per capita debit or debit / delayed debit transactions per year. Calculated using combined credit and debit transactions for countries with asterisk, *.

[†] The domestic debit card scheme has zero interchange fees.

[§] In the U.S., MC, Visa, and Domestic fees shown are interchange fees received by exempted issuers.

Notes:

The 2019 average exchange rates are used to convert debit card interchange fees to USD.

As for Mastercard interchange fees, Maestro fees are used for European countries.

As for the U.S. domestic interchange fee, the average PIN debit interchange fee for exempt issuers reported by the Federal Reserve Board is used.

EU countries are: Austria, Belgium, Bulgaria, Croatia, Cyprus, Czech Republic, Denmark, Estonia, Finland, France, Germany, Greece, Hungary, Ireland, Italy, Latvia, Lithuania, Luxembourg, Malta, Netherlands, Poland, Portugal, Romania, Slovakia, Slovenia, Spain, and Sweden.

Credit and debit transactions are from 2019 for all countries except Ukraine (2018).

Sources:

Interchange Fees

Europe

https://www.visaeurope.com/about-us/interchange-fees/

https://www.mastercard.co.uk/en-gb/about-mastercard/what-we-do/interchange/european-interchange-rates.html

http://www.parlament.gov.rs/49th_Sitting_of_the_Committee_on_Finance,_State_Budget_and_Control_of_Public_Spending.34154.537.html

https://www.boi.org.il/en/NewsAndPublications/PressReleases/Pages/25-2-18.aspx

Asia

https://www.lexology.com/library/detail.aspx?g=17c44a86-8ff5-4290-b65d-db7df481a7fc

https://www.ocbc.com.my/assets/pdf/Cards/INTERCHANGE FEE.pdf

Oceania

https://www.visa.com.au/about-visa/interchange.html

https://www.mastercard.com.au/en-au/about-mastercard/what-we-do/interchange.html

https://www.visa.co.nz/about-visa/interchange.html

https://www.mastercard.co.nz/en-nz/merchants/get-support/merchant-interchange-rates.html

North America

https://www.visa.ca/content/dam/VCOM/regional/na/canada/Support/Documents/visa-canada-interchange-rates-april-2021.pdf

https://www.mastercard.ca/content/dam/public/mastercardcom/na/ca/en/vision/other/mastercard-canada-interchange-programs-august2021.pdf

https://www.mastercard.us/content/dam/public/mastercardcom/na/us/en/documents/merchant-rates-2021-2022-apr-2021.pdf

https://usa.visa.com/dam/VCOM/download/merchants/visa-usa-interchange-reimbursement-fees.pdf

South America

http://www.bcra.gov.ar/mediospago/politica_pagos.asp

https://www.reuters.com/article/us-brazil-cenbank-regulation/brazil-caps-debit-card-fees-may-limit-them-further-idUSKBN1H22XL

Africa

 $\frac{https://www.resbank.co.za/content/dam/sarb/what-we-do/payments-and-settlements/regulation-oversight-and-supervision/ATM\% 20 and \% 20 Card\% 20 Interchange\% 20 rates\% 20 as \% 20 at \% 20 12\% 20 June\% 20 20 1.pdf$

Transactions

Europe

https://sdw.ecb.europa.eu/reports.do?node=100000764

https://stats.bis.org/statx/toc/CPMI.html

https://www.bankofalbania.org/rc/doc/anexx 1 english in years 2019 16727.xlsx

https://www.cbar.az/page-45/payment-system-indicators

https://www.cb.is/statistics/statistics/2021/07/14/Payment-intermediation/?stdID=21

https://www.norges-bank.no/contentassets/b5b8151d59fe48b3bae68b6e5cb99971/papers 1 20 report.pdf?v=05/18/2020172432&ft=.pdf

https://nbs.rs/en/ciljevi-i-funkcije/platni-sistem/statistika/

https://bank.gov.ua/en/news/all/richniy-zvit-natsionalnogo-banku-ukrayini-za-2019-rik

https://nbg.gov.ge/en/statistics/statistics-data

https://www.bnm.md/bdi/pages/reports/dsp/DSP1.xhtml?id=0&lang=en

https://www.boi.org.il/Lists/BoiChapterTablesFiles/j02b.xls

https://www.nbrm.mk/platiezhna statistika-en.nspx

Asia

https://stats.bis.org/statx/toc/CPMI.html

https://www.bnm.gov.my/payment-statistics

Oceania

https://stats.bis.org/statx/toc/CPMI.html

http://infoshare.stats.govt.nz/ViewTable.aspx?pxID=e3c52185-32cd-4c63-846f-548e1d009d2f

North America

https://stats.bis.org/statx/toc/CPMI.html

South America

https://stats.bis.org/statx/toc/CPMI.html

Africa

https://stats.bis.org/statx/toc/CPMI.html

Miscellaneous (population and exchange rate)

http://data.worldbank.org/indicator/SP.POP.TOTL

 $\underline{https://www.ofx.com/en-us/forex-news/historical-exchange-rates/yearly-average-rates/}$

https://unctadstat.unctad.org/CountryProfile/en-GB/index.html