Panel: Lessons From Unconventional Monetary Policy for Small Open Economies and Emerging Markets

Douglas Laxton and Chang Yong Rhee

I. Introduction

We feel very honored to be invited to prepare a paper for this year's Jackson Hole Economic Policy Symposium, especially during this time of heightened uncertainty. After two decades of low inflation and anemic growth, as well as a long struggle to recover from the Global Financial Crisis (GFC), policy makers were confronted with an unprecedented health crisis. In response, not only have central banks in major advanced economies (MAEs) re-employed unconventional monetary policies that were used extensively since the GFC, but these policies can now be found in emerging market economies (EMEs) and small open economies (SOEs). The strong rebound in global aggregate demand combined with a more sluggish rebound in aggregate supply, as well as the Russian invasion of Ukraine and the subsequent rise in energy, food, and shipping costs, have all resulted in high inflation at levels not seen in recent decades.

In the midst of these abrupt changes, we were asked to discuss new constraints on the economy and monetary policy making from the perspectives of EMEs and SOEs. In order to narrow down our discussion, we would like to address the following two concrete questions:

- 1. What lessons should EMEs and SOEs learn from the experiences of deploying unconventional monetary policies in MAEs? What implications do they have on current and sudden high inflation challenges?
- 2. Should EMEs and SOEs use similar unconventional monetary policies if they face strong deflationary pressure caused by aging and economic stagnation in the future?

By unconventional monetary policies, we mean large-scale asset purchase programs, otherwise known as Quantitative Easing (QE) and Unconventional Forward Guidance (UCFG), which were used by the Bank of Japan (BOJ) since the early 2000s, the Federal Reserve (Fed) since the GFC, and the European Central Bank (ECB) since the mid-2010s. UCFG, in particular, refers to qualitative, datebased or threshold-based forward guidance on the future paths of policy as defined in Adrian, Laxton and Obstfeld (ALO 2018). The Fed's "lower-for-longer" guidance expressing its intention to keep the fed funds rate near zero, "at least through mid-2015," or, "at least as long as the unemployment rate was above 6.5 percent," is a prime example. This contrasts with conventional forward guidance (CFG), which refers to a quantitative, macroeconomic-consistent projection with an endogenous interest rate policy path.

The paper is organized as follows. Section II summarizes the background and scales of unconventional monetary policies in MAEs and discusses how successful they have been and what some of the key risks are moving forward. The unconventional monetary policies, especially QE, have been quite effective in lowering long-term interest rates and supporting output (Ihrig et al. 2018; Fabo et al. 2021). However, unconventional monetary policies with UCFG have shown several weaknesses. We discuss some of these drawbacks and contrast them with a CFG analytical framework as practiced by seasoned Flexible-Inflation-Targeting countries. The "oversimplification" of UCFG makes it difficult to communicate how the policy is likely to change in the future based on different risks materializing. Furthermore, the reliance on language and an overarching narrative can lend itself to inflexibility in a rapidly changing macroeconomic environment and may have contributed to the current difficulties of

shifting the monetary policy stance from a low inflation to a high inflation environment. We end Section II by proposing a scenarios-based CFG framework that builds upon previous experiences and is more robust to higher uncertainty in the economy.

In Section III, given the pros and cons of unconventional monetary policies as discussed in Section II, we discuss whether EMEs or SOEs should use unconventional monetary policies when they face a similar situation of low growth and low inflation. In fact, after COVID, several EMEs and SOEs have used unconventional policies, such as asset purchases programs, relatively successfully without experiencing exchange rate depreciation or capital outflow pressures (IMF 2020; Sever et al. 2020; Fratto et al. 2021; World Bank 2021). The effective use, however, does not guarantee that asset purchase programs will remain in the EME/SOE tool kit for future downturns, absent global crisis conditions. This is because EMEs'/SOEs' asset purchase programs after COVID were limited in size compared to advanced economies (AEs), and they were aimed at managing the crisis rather than intended as a principal policy tool to support the economy. Indeed, the fact that MAEs themselves were breaking taboos on a much larger scale might have helped EMEs avoid being penalized by international capital markets.

A more difficult question is whether EMEs/SOEs will be able to use unconventional monetary policies when facing the risk of falling into secular stagnation due to aging or other reasons. Given MAEs' experience with forward guidance, the question can be reformulated in two ways. First, should EMEs/SOEs use qualitative, date-or threshold-dependent UCFG? We think using UCFG in EMEs/SOEs may be imprudent considering issues related to fiscal dominance, central bank independence, and imperfect credibility, all of which would have important implications for the country risk premium, currency depreciation pressures, and managing capital outflows. Then the second question is whether it is desirable to use CFG. We believe the jury is still out about this question. While CFG may contribute to enhancing policy transparency by providing a quantitative, macroeconomic-consistent policy path, its feasibility is questioned given the complexity and many external factors associated

with EMEs/SOEs, which may make it difficult for central banks to develop an adequate framework to implement CFG. As an example of the controversies in the transition to CFG, we mention the recent effort by the Bank of Korea (BOK) and its communication strategy to enhance its forward guidance in a more structured manner.

Lastly, Section IV concludes with challenges for EMEs/SOEs in moving toward an alternative scenarios-based CFG analytical framework, such as building institutional capacity, developing a strong track record for managing the economy, and conducting extensive research to customize the framework to fit the specific needs and issues of the country.

II. Lessons from Unconventional Monetary Policies in MAEs

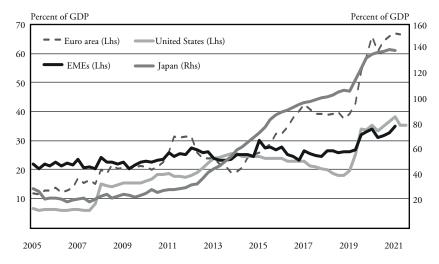
II.i. How Successful have Unconventional Monetary Policies Been?

Since the early 1990s, interest rates were steadily falling and, in the aftermath of the GFC, policy rates reached their effective lower bound after several big cuts by central banks in MAEs. Furthermore, the severe recession dragged down expected inflation and accordingly raised real interest rates. In such an environment, MAE central banks sought alternative policy tools, such as QE and UCFG, to nudge downward long-term real interest rates.

The unconventional monetary policies deployed as emergency tools during the GFC were extended until the mid-2010s, as the recovery of the economy was more sluggish than had been expected. An exit from unconventional monetary policies was expected since about 2017, but MAE central banks rolled back the normalization and deployed even stronger UCMP tools together with much greater fiscal expansion to sustain the economy during the COVID pandemic. As a result of QE since the GFC, the BOJ, the Fed, and the ECB have all expanded their balance sheets to between 25 and 100 percent of their gross domestic product (GDP) before the COVID pandemic. These central banks' balance sheets have risen by another 20 to 30 percent of their GDP since 2020 (Chart 1).

Together with QE, forward guidance has been an important tool for MAE central banks to ease monetary and financial conditions

Chart 1
Central Bank Balance Sheets



Notes: The number for EMEs is the simple median of 21 EM countries: ARE, BGR, BRA, CHL, COL, EGY, HRV, HUN, IDN, KEN, MEX, MYS, NGA, PHL, POL, ROU, RUS, THA, TUR, URY and ZAF. Source: IMF IFS, IMF WEO, FRED.

through lower real interest rates by nudging the expected paths of interest rates lower and inflation higher. The early forward guidance statements by the Fed tended to be qualitative and then evolved to be calendar-based or threshold-based (Kuttner 2018). UCFG statements reappeared after the outbreak of COVID-19. The Fed's statement committing to, "maintain this (0.0-0.25 percent) target range until it is confident that the economy has weathered recent events and is on track to achieve its maximum employment and price stability goals," and the ECB's statement that, "the Governing Council expects the key ECB interest rates to remain at their present or lower levels until it has seen the inflation outlook robustly converge to a level sufficiently close to...," were both imposed immediately after the COVID pandemic began. These UCFG statements were mostly unchanged until late 2021.

The literature has shown that unconventional monetary policies, especially QE, were highly effective in lowering real interest rates and boosting the real economy. For instance, Ihrig et al. (2018) estimated that the 10-year term premium was cumulatively lowered by about 100 basis points (bps) from 2008 to 2015 in the U.S., while the

median from other studies was about 40 bps (Fabo et al. 2021). QE by the ECB and the BOJ were also estimated to have lowered their long-term interest rates by approximately 50 bps and 10 bps, respectively. Moreover, output and inflation were also boosted by QE in these MAEs. In addition, quantitative analysis in Campbell et al. (2017) showed that the Fed's calendar-based forward guidance starting toward the end of 2011 boosted real activity and moved inflation closer to target.

II.ii. What are the Drawbacks of UCFG?

Although UCFG can generate a strong stimulus in an economy stuck in a liquidity trap, the experiences of using UCFG, especially the experience of the recent inflation pressures, implies that UCFG can also encounter several risks related to the guidance.

To discuss the drawbacks of UCFG, we first need to distinguish UCFG from CFG. For example, seasoned Flexible-Inflation-Targeting central banks, such as in the Czech Republic, New Zealand, and Chile, have announced future monetary policy rate paths with macroeconomic forecasts. According to ALO (2018), we define these central bank practices as CFG that provides a complete macroeconomic forecast and alternative scenarios with relevant variables and an endogenous interest rate path. In this framework, the interest rate forecast is not a promise and represents a policy path that is conditional on several factors that the policy makers use to form their decisions. Hence, the guidance can evolve over time, but still gives market participants transparent insight into how the path might change in response to new information.

This type of guidance contrasts materially with UCFG, which has encountered many difficulties in communicating policy effectively and suffers from a few drawbacks that are not associated with CFG. First, UCFG suffers from communicating the conditionality of the guidance and the time horizon over which it will apply. As a result, an oversimplified communication strategy is typically adopted where policy makers rely on qualitative, date-based or threshold-based assessments for communicating policy. However, this type of communication doesn't properly account for the different factors that helped

inform the policy makers, that is, key insights into how the policy is likely to change in the future based on different risks materializing.

Second, and relatedly, the "oversimplification" could lead markets to underestimate the degree of uncertainty in the policy makers' outlook and make financial markets vulnerable to changes in unexpected news, thus making it difficult for central banks to exit from UCFG. This problem was none more evident than in 2013 when a change in perceptions about policy triggered the taper tantrum. Bond yields and term premiums rose sharply, out of line with the modest eventual tightening envisaged in the cautious public statements by the Fed. These communication difficulties with UCFG around the time of regime changes were illustrated by the clarification from then Fed Chair Janet Yellen in 2015: "Just because we removed the word 'patient'... doesn't mean we are going to be impatient."

Third, UCFG can further distort markets in a way where a prolonged period where "r-g" is less than zero can lead to fiscal irresponsibility, and the potential reversion of "r-g" could call into question debt sustainability in the new interest rate environment. For instance, term premiums and long-term interest rates can rise sharply, thus reversing "r-g" positive, when the markets, in response to an unexpected exit from UCFG, abruptly recognize the chance of ending "the era of easy money" and ask for more inflation risk premiums (Reis 2022).

Lastly, another risk is the perception that the central bank is inclined to remain committed to forward guidance or else it risks its credibility. Some critics say that the responses of MAE central banks to the rising inflation pressures were not timely enough in the wake of the COVID pandemic. The prior commitment to overshooting inflation in the context of a low inflation trap could have led policy makers to accept higher levels of inflation despite the underlying macroeconomic situation being materially different. Similarly, the inflexibility of UCFG in adapting to sudden changes in the macroeconomic environment could be a factor that contributes to the difficulties that major central banks are facing in handling current inflation surges.

II.iii. Is Scenarios-Based CFG a Better Alternative?

Some central banks have officially stopped giving UCFG recently, which is in part probably due to the considerations of some of the drawbacks discussed above. Scenarios-based CFG overcomes many of these drawbacks, as it is intended to better communicate the systematic component of monetary policy and allow financial market participants to better anticipate how the central bank is likely to respond to data in the future. However, it does require developing a framework, which obviously can take years for central banks to develop.

Under a scenarios-based CFG framework, we envisage that the central bank would provide two "reference" scenarios that are meant to capture important directions that the policy rate path could take under different economic conditions, called Case A and Case B scenarios. Case A scenarios would incorporate an economic outlook where the policy path would need to be higher than what the market expects in order to achieve the objectives of the central bank. Case B scenarios would encapsulate an economic outlook where the policy path is lower than what the market expects. These two directions are meant to capture in the more extreme cases, how the central bank intends to avoid the dark corners of monetary policy: a low inflation trap at one end and high and variable inflation at the other.

It is important to note that the central bank would not get into the business of assigning specific probabilities to the different (singular) scenarios. Theoretically, as there are an infinite number of Case A and Case B scenarios that the central bank could produce, assigning a probability to any singular scenario would be folly. The two scenarios are meant to capture a class of scenarios where the policy path is either above or below the market expectations of the current policy stance.

The point of the two-scenario framework is (1) to prepare markets for how policy could change in an important way, and (2) that it can be used as a tool for policy makers to communicate their disagreements in a systematic way that improves both the internal and external policy debate. The first point is meant to help markets more appropriately price uncertainty around the economic outlook and

policy, and to avoid any rapid adjustments in risk perception, such as taper tantrum-like events or the recent sharp term-premium corrections that have precipitated a wave of depreciation in other countries' currencies while they were wrangling with high inflation themselves. The second key reason for the different scenarios is that it should help frame the policy discussion in a more constructive manner that naturally allows for alternative arguments to be presented on a regular basis so that policy makers do not get complacent and are always challenging their prior narratives.

A critique of scenarios-based CFG is the difficulty of communication. It should be harder for central banks to deliver the desired message with a long explanation of different scenarios. Communication with financial market participants and professionals under forward guidance with different scenarios can be a tough task, but communication with the general public—households and firms—just may be "mission impossible." Coibion et al. (2022) provided convincing evidence that households have limited capacity to process information from central banks, implying the central bank announcements have much less power to readjust household expectations than typically assumed.

The summer of 2021 is a good example of how this framework could work when there were two clear alternative narratives regarding inflation: transitory vs. persistent. The Case A scenarios would have incorporated an economic outlook where inflation is more persistent and thus requires a faster lift-off of policy normalization and more rapid quantitative tightening to stave off inflation from becoming entrenched. Case B scenarios would assume that inflation is purely supply-driven and will moderate in the coming months, and the central bank is committed to supporting the economy that is still recovering from the pandemic. With these two scenarios in hand, as new data came in and it looked like the Case A scenarios were materializing, markets would have had some insight into how policy would change under such conditions, and would have been able to make adjustments in real-time, reducing focus on the policy meeting itself.

III. What Lessons Should EMEs/SOEs Learn from Unconventional Monetary Policies in MAEs?

III.i. Practice of Unconventional Monetary Policies in EMEs During the COVID Pandemic

During the COVID pandemic, several EMEs introduced asset purchase programs, large fiscal stimulus, and QE-type policies, though the scale was not as large as in AEs. It is also notable that lending through credit facilities, adjustments in the reserve requirements, and foreign exchange intervention were adopted more frequently than asset purchase programs (IMF 2020). In particular, out of 44 EMEs whose economic and financial policies have been documented by the IMF, 36 countries implemented lending operations, while only 14 implemented asset purchase programs (Kirti et al. 2022). In contrast, every EME in the sample conducted expansionary fiscal policy, while the size of fiscal expansion in EMEs was not as large as in AEs as well. Table 1 shows that the median size of the broad fiscal policies is much smaller, at 4.2 percent of GDP in EMEs, than the 15.1 percent seen in AEs.

If we look at unconventional monetary policies, the gap between the policy scales of AEs and EMEs widens further. The median sizes of cumulative lending and asset purchase programs among EMEs were 2.1 percent and 1.5 percent of GDP, respectively, whereas in AEs, the median sizes of the two unconventional monetary policies tools were well over 10 percent each. The small relative importance of asset purchase programs can be explained in that the use of unconventional monetary policies in EMEs was not necessarily aimed at boosting economic activity, but at managing financial market risk.

Emerging economies in Europe, including Hungary, Poland, and Croatia, have been relatively active in asset purchase programs, purchasing local bonds equivalent to around 5 to 6 percent of GDP in 2020. In particular, Poland resumed asset purchase programs in early 2021 to curb long-term bond yields. Also, notably, Hungary purchased a sizable amount of private bonds, including mortgage-backed securities and corporate bonds, as it has been doing since 2018. When the Magyar Nemzeti Bank of Hungary accelerated its purchase of government bonds in August 2020, it explicitly cited

Table 1
Fiscal and Central Bank Balance Sheet Policies, 2020-2021

				(% of GDP, %p)
	Fiscal ¹	APPs1	Lending ¹	Δ(CB Balance sheet²)
EMEs³ (median)	4.2	1.5	2.1	8.8
EMEs ³ (mean)	6.1	2.7	3.3	7.6
U.S.	19.7	9.2	4.0	18.6
Euro area ¹	26.2	16.8	18.2	27.6
Japan	42.1	13.5	9.6	32.1
Korea	12.0	1.0	1.6	3.4

Notes: ¹Denotes the cumulative sizes of each policy measure. For the euro area, the average sizes of France, Germany, and Italy are reported.

Sources: Kirti et al. (2022) database, IMF International Financial Statistics (IFS), CEIC.

"higher demand for government funding" as a motive. Among Asian EMEs, Indonesia, Thailand, and the Philippines extended their central banks' balance sheets by large margins. In particular, the central banks of Indonesia and the Philippines differed from their peer central banks in that they purchased government bonds in the primary markets, though the magnitude was minimal. The Bank of Thailand (BOT), whose balance sheet has widened by the largest degree among Asian EMEs, mainly conducted lending operations through several credit facilities, such as the Corporate Bond Stabilization Fund (BSF) that targets corporate bonds and the Mutual Fund Liquidity Facility (MFLF), in addition to purchasing government bonds, although the BSF has not been used since its establishment (EMEAP 2022).

To roughly summarize, EMEs' unconventional monetary policies tools in the wake of COVID were mainly for the purpose of supplying funds for extra fiscal expenditure and addressing financial market dysfunction, whereas in very few countries, such as Poland, asset purchase programs were mobilized to stabilize long-term interest rates.

In some SOEs, such as Korea and Sweden, a wider range of unconventional monetary policies tools was adopted. While the overall

²Is the change in size of the CB balance sheets between end-2019 and end-2021.

³EMEs include ARE, BGR, BRA, CHL, COL, EGY, HRV, HUN, IDN, KEN, MEX, MYS,NGA, PHL, POL, ROU, RUS, THA, TUR, URY, and ZAF.

size of asset purchase programs and lending was modestly about 3 percent of GDP in Korea, the BOK directly purchased government bonds and, through a special purpose vehicle (SPV), indirectly purchased lower-rated corporate bonds and commercial paper as well, in addition to lending to the non-bank private sector. Similarly, the Riksbank purchased all types of bonds and demonstrated a strong commitment to lending by funding banks up to 10 percent of GDP (IMF 2021).

According to several studies, the general evaluation is that EME central banks' asset purchase programs in response to COVID have been relatively effective (Sever et al. 2020; Fratto et al. 2021; World Bank 2021). Specifically, financial markets stabilized on the announcement of lending implementation or asset purchase programs by EME central banks without significant currency depreciation or capital outflows, despite their own massive expansionary monetary and fiscal policies, in some cases defying the taboo of buying government debt in the primary market. In some studies, asset purchase programs are evaluated to have had stronger effects on bond yields than policy rate cuts and to have had economy-wide effects, with positive spillovers into equity markets (Fratto et al. 2021; Arena et al. 2021).

Such effective use, however, might only have been possible because the asset purchase programs were implemented in response to a common global shock. Abundant global liquidity and the fact that MAEs themselves were breaking taboos on a much larger scale might have helped EMEs avoid being penalized by international capital markets for their ultra-loose expansionary policies, unlike in the past. In addition, there was the Fed's extension of its dollar liquidity arrangements (swap lines) to nine more central banks, including some EMEs, such as Brazil and Mexico, as well as the ECB's euro swap arrangements with the European EM central banks. It is therefore questionable whether the same results would be obtained if, on their own, EMEs were to face the risk of falling into secular stagnation and if they were to implement similar expansionary fiscal and monetary policies in response.

III.ii. Constraints on Unconventional Monetary Policies in EMEs

A more difficult question is whether EMEs/SOEs should use unconventional monetary policies when facing the risk of falling into secular stagnation while global liquidity is not as sufficient as it was during the COVID pandemic. The chance of returning to a very low inflation and low growth environment is significant for Korea and other Asian EMEs, such as Thailand and China, considering their rapid aging and earlier experiences of low inflation before the COVID pandemic. In fact, Asia's population is aging faster than that of any other part of the world, mainly due to the unusually rapid declines in its fertility and mortality rates. As of 2020, about 9 percent of Asians were aged 65 and older, and the ratio is projected to more than double by 2060, well beyond 30 percent in Korea, China, and Thailand. Among these Asian countries, there are concerns about the possibility of a phenomenon similar to Japan's "Lost Decades." In such a case, should EME Central banks use the same unconventional monetary policies mobilized by MAEs?

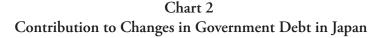
The first question is whether EMEs/SOEs can use qualitative, date- or threshold-dependent UCFG. Considering the inflexibility of UCFG in adapting to sudden changes in macroeconomic environments and its exit problem, it may not be a desirable tool kit for EMEs/SOEs that are more likely to face greater uncertainties in monetary policy making. In addition, there are several structural factors that can restrict the use of UCFG by EMEs/SOEs.

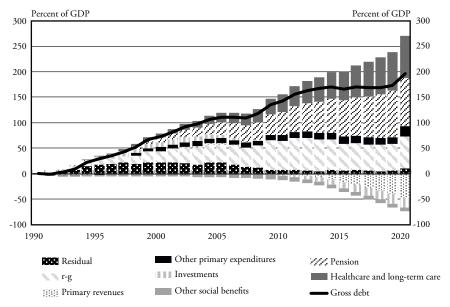
The credibility of EME/SOE central banks has improved over the past decades thanks to institutional reforms, including the adoption of inflation targeting. Nevertheless, for UCFG to be successful, the central bank must be able to commit to the announced strategy and make a credible case that it is consistent with achieving the objectives of the central bank. Otherwise, the central bank raises the risk of coming under aggressive speculative attacks that it cannot easily resist. For example, EME/SOE currencies are not key currencies and unconventional monetary policies that try to lower interest rates could lead to excessive depreciation of the local currency if the market perceives the policy as being inconsistent with the macroeconomic fundamentals of the country. This is especially concerning for EMEs/

SOEs, where a large depreciation can cause contractionary balance sheet effects with net foreign currency debt positions. Even in EMEs with external debt in local currencies, thus free of traditional currency mismatches, unconventional monetary policies could result in large capital outflows.

Concerns about fiscal dominance and government debt sustainability could grow with unconventional monetary policies. The experience of Japan since the 1990s well-illustrates how an aging population can lead to increasingly large government debt, whose reversal cannot be easily committed. Chart 2 shows that the main driver of Japan's public debt explosion has been aging-related spending, rather than fiscal spending to boost the economy in severe recessions, as is commonly believed. To be specific, Japan's government debt-to-GDP ratio has risen by 191 percentage points over the past three decades, from 63 percent in 1990 to 254 percent in 2020. Aging-related social benefits account for more than 90 percent of the total increase; 50 percent goes to pensions and 43 percent goes to healthcare and long-term care expenditures. Instead, cumulatively from 1990 to 2020, especially after 2010, public investments and primary revenues lowered the government debt-to-GDP ratio by 11 percent and 24 percent, respectively (Fournier et al., forthcoming). Considering this case, it is not an easy task for EMEs that are experiencing rapid aging, to credibly convince a scenario that temporarily requires a large fiscal stimulus while promising to maintain fiscal sustainability in the long-term.

In addition to the above constraints, the bank-dominated financial system limits the available instruments. For example, if the capital markets for government bonds or corporate bonds are underdeveloped, the asset purchase program option is not feasible, and central banks are forced to rely on lending through banks and direct financing (IMF 2021). Besides, given the importance of the monetary policy transmission through bank lending in these EMEs, unconventional monetary policies implying very low or negative interest rates could worsen bank profitability, offsetting the policy's expansionary effect. QE can deteriorate banks' balance sheets, as banks finance through short-term deposits and make long-term loans (Borio and





Notes: The contribution of each expenditure/revenue item is calculated as cumulative changes from the 1990 level adjusted for the primary surplus in 1990. "Residual" includes stock-flow adjustment and interest revenues. Pension benefits are estimated from the National Account data. See Fournier et al. (forthcoming) for details. Sources: Cabinet Office of Japan and IMF WEO Database (April 2022).

Gambacorta 2017). Underdevelopment of financial markets can also lead to household portfolios being tilted toward real estate assets, given a lack of diverse investment opportunities. In turn, unconventional monetary policies in EMEs tend to more frequently result in housing market asset bubbles, only incurring later the real costs associated with policy normalization.

In sum, unlike MAEs using international currencies that have greater leeway to credibly commit to date- or threshold-based forward guidance, EME/SOE central banks face substantially greater risks of currency speculation when pursuing UCMP and UCFG. Then, can an EME/SOE central bank overcome the lack of credibility by using scenarios-based CFG instead?

III.iii. Controversies in the Transition to Scenarios-Based CFG

It can be seen that several EMEs/SOEs, including Korea, have been trying to adopt the main ingredients of CFG over the past decades.

Many countries have shifted to inflation targeting, and some of these countries are further striving to provide forward guidance to promote economic stability, as well as price stability, under the Flexible-Inflation-Targeting framework. The BOK adopted inflation targeting in 1998 and has exerted various efforts to make communication more transparent and efficient while enhancing the bank's analytical tools. However, the environment surrounding the bank is still not mature enough to fully implement scenarios-based CFG. Despite its attractiveness, given the complex challenges facing EMEs/SOEs, there are also considerable objections to this approach.

Monetary policies in EMEs/SOEs are heavily affected by policies in MAEs and their subsequent effects on foreign exchange/capital flow pressures. They may have improved their independence from the government, but still cannot be independent from the Fed. Therefore, rather than solely relying on the interest rate, alternative policy tools, such as FXI, macroprudential tools, and sometimes capital flow management measures, need to be considered. Integrated Policy Framework (IPF) by the International Monetary Fund (IMF) and Macro-Financial Stability Frameworks (MFSFs) by the Bank for International Settlements (BIS) address this issue. In these circumstances, some believe that it is not only infeasible, but also undesirable to propose baseline and alternative policy paths along with scenario-associated projections of macroeconomic variables.

In particular, difficulties in communicating with the general public are noted. The information contained in CFG may be useful to market experts in that alternative scenarios can guide them when the realized state of the economy deviates from the baseline. However, the realization of an alternative scenario could be interpreted differently by the general public, as perhaps indicating central bank incompetency in forecasting, thus damaging credibility. In other words, the nature of prediction errors is barely understood or accepted by the general public.

Recent BOK policy decisions and forward guidance can be a good example showing these controversies. In July 2022, the BOK raised its policy rate by 50 bps for the first time in its history in order to prevent the acceleration of inflation, which had already reached 6.0

percent, a 24-year high. Given that market participants already anticipated a 50-bp rate hike, forward guidance on the future policy path, rather than the current interest rate hike, became even more important in terms of market focus, amid elevated external uncertainties about the Russia-Ukraine war, the U.S. monetary policy stance, and China's economic slowdown due to its zero-COVID policy. After debating different types of forward guidance and considering the aforementioned pros and cons of CFG, a compromised approach was taken to provide qualitative remarks in its official decision statement, as well as giving further qualitative forward guidance during the chair's press conference, if asked. It was intended to have more flexibility on the future policy path, while providing the minimal forward guidance that the market experts would like.

In particular, the decision statement included qualitative forward guidance that, "The Board sees continued rate hikes as warranted," under our baseline scenario, in addition to its rate hike decision. Then, in the opening remarks at the press conference, the baseline policy path was elaborated as, "gradual, 25-basis-point increases will be appropriate for some time as long as inflation paths remain as currently presumed." Details of the assumptions made in the base scenario and what the alternative scenarios might be were qualitatively explained in response to questions from the press.

IV. Concluding Remarks

In this paper, we argued that date or threshold-dependent UCFG helped economic stability in MAEs during and since the GFC, but also had several weaknesses. In particular, its reliance on an overarching narrative and inflexibility in adapting to heightened uncertainty may have contributed to the current difficulties of shifting monetary policy stances from a low-inflation to a high-inflation environment. This soul searching naturally asks the following question: What would have happened if MAE central banks had already adopted Flexible-Inflation-Targeting, before the GFC? Furthermore, what if the MAE Central banks had been engaged in scenarios-based CFG by regularly producing quantitative, macroeconomic-consistent scenarios with an endogenous interest rate policy path? That may be controversial, but that framework might have helped the MAE central banks to better

manage the constraints in monetary policy when making a transition from a low- to high- inflation environment.

For EMEs and SOEs, UCFG cannot be an ideal policy tool, either. In many EMEs/SOEs, exit strategies must be sought more frequently in accordance with higher uncertainty and regime changes. Insufficient central bank credibility and a potentially larger impact on fiscal dominance, debt sustainability, and currency depreciation make UCFG a far more risky option than in MAEs. As an alternative, and considering the possibility of facing secular stagnation of low growth and low inflation due to fast aging in the future, it is inevitable that some EMEs and SOEs will consider non-conventional policy options and start to build up a better policy framework, such as scenarios-based CFG.

Admittedly, trying to build an analytical framework that can accurately predict the future course of the economy would be overly optimistic. But we would like to remind readers of Stanley Fischer's famous quote of Samuelson: "I would rather have Bob Solow than an econometric model, but I'd rather have Bob Solow with an econometric model than without one." To develop unconventional tools which are robust to their specific needs and issues, it's time for EMEs or SOEs to invest in building analytical capacity, strong implementation records, and extensive research.

We are grateful to Dr. Ahrang Lee and to Dr. Bada Han at the Bank of Korea for their substantive contributions and assistance in preparing this paper, and to Mr. Takuma Hisanaga at the MOF, Japan, for kindly providing a chart that decomposes the main drivers of Japan's public debt accumulation. The views in this paper do not necessarily represent the official views of the Bank of Korea or its Monetary Policy Board.

Endnotes

¹Much of the interest rate decline before 2010 can be explained by the "Global Savings Glut" hypothesis, which attributes it to excessive savings in East Asian countries (Bernanke 2015). However, the hypothesis cannot explain the further decline in 10-year bond rates afterward, as the global savings rate has been stable since the early 2010s (Barsky and Easton 2021). On the other hand, extensive use of UCMPs is obviously a candidate to explain the downward trend in interest rates during and since the GFC (Hillenbrand 2021).

²The key to understanding UCFG is that the guidance intends to keep the expected policy rate path and term premiums (if QE is included in the guidance) lower than conditions would otherwise warrant. To be more specific, the CB commits to keeping low policy rates, even if economic conditions improve enough in the future to warrant monetary policy normalization.

³FG is classified in several ways. Campbell et al. (2012) suggest Delphic vs. Odyssean FG, Blinder et al. (2008) use qualitative vs. quantitative FG, and the Bank of England classifies FG into open-ended, data-based, and calendar-based FG, and so forth.

⁴See Laxton and Rhee (2022) for a description of how forecasts and scenarios are used at the Czech National Bank. It is critical to understand that these baseline forecasts and scenarios are used as a frame of reference for policy makers to express their views relative to the baseline and alternative scenarios.

⁵For instance, when the ECB and the Fed recently indicated the switches to a "data-dependent" and "meeting-by-meeting" approach to future interest rate decisions, news media, such as Reuters and Bloomberg, called it the "death" and "the final nail in the coffin" of FG. Summers (2022) also expressed his skepticism of FG by proclaiming that it is time to put FG "in the closet."

⁶Kirti et al. (2022) constructed a new comprehensive announcement-level database that tracks fiscal, monetary, prudential, and other policies in response to COVID that covers about 5,500 policy measures from 74 countries during 2020. As part of this process, some policies that were previously regarded as APPs were re-classified as lending operations. As a result, in this database 14 EMEs adopted APPs, whereas that number of countries tends to be larger in other works, such as 27 in Fratto et al. (2021).

⁷The sizes of CB balance sheets in Indonesia, the Philippines, and Thailand have increased by 6 percent, 13 percent, and 15 percent of corresponding GDP from the end of 2019 to the end of 2021.

⁸According to the U.S. Census Bureau's international database, the proportion of the population aged 65 and over in Korea, China, and Thailand is 16 percent, 12 percent, and 13 percent, respectively, as of 2020. This proportion is projected to be 40 percent for Korea, and 33 percent for both China and Thailand by 2060.

References

Adrian, Tobias, Douglas Laxton, and Maurice Obstfeld. 2018. "Advancing the frontiers of monetary policy," International Monetary Fund.

Arena, Marco, Rudolfs Bems, Nadeem Ilahi, Jaewoo Lee, William Lindquist, and Tonny Lybek. 2021. "Asset Purchase Programs in European Emerging Markets," IMF Discussion Paper No. 2021/021.

Barsky, Robert, and Matthew Easton. 2021. "The global saving glut and the fall in U.S. real interest rates: A 15-year retrospective," *Economic Perspectives*, 1, 2021.

Bernanke, Ben. 2015. "Why are interest rates so low, part 3: The Global Savings Glut," Ben Bernanke's Blog, April 1.

Blinder, Alan, Michael Ehrmann, Marcel Fratzscher, Jakob De Haan, and David-Jan Jansen 2008. "Central Bank Communication and Monetary Policy: A Survey of Theory and Evidence," *Journal of Economic Literature*, vol. 46 (4), 910–45.

Borio, Claudio, and Leonardo Gambacorta. 2017. "Monetary policy and bank lending in a low interest rate environment: diminishing effectiveness?" *Journal of Macroeconomics*, 54, 217-231.

Campbell, Jeffrey R., Charles L. Evans, Jonas D.M Fisher, and Alejandro Justiniano. 2012. "Macroeconomic Effects of Federal Reserve Forward Guidance," *Brookings Papers on Economic Activity*, vol. 43 (1), 1-80.

Campbell, Jeffrey R., Jonas D. M. Fisher, Alejandro Justiniano, and Leonardo Melosi. 2017. "Forward guidance and macroeconomic outcomes since the financial crisis," *NBER Macroeconomics Annual*, 31 (1), 283-357.

Coibion, Olivier, Yuriy Gorodnichenko, and Michael Weber. 2022. "Monetary policy communications and their effects on household inflation expectations," *Journal of Political Economy, forthcoming.*

EMEAP Working Group on Financial Markets. 2022. "Bond Market Stress and Policy Responses in the EMEAP Region during COVID-19."

Fabo, Brian, Martina Jančoková., Elisabeth Kempf, and Ľuboš Pástor. 2021. "Fifty shades of QE: Comparing findings of central bankers and academics," *Journal of Monetary Economics*, 120, 1-20.

Fischer, Stanley. 2017. "Stanley Fisher: I'd Rather Have Bob Solow than an Econometric Model, But ..." Speech at the Warwick Economics Summit, Coventry, United Kingdom, February, 11. https://www.federalreserve.gov/newsevents/speech/

Fournier, Jean-Marc, Takuma Hisanaga, and Anh Dinh Minh Nguyen. 2022. "The Fiscal Stance in Japan," IMF Working Paper, *forthcoming*.

Fratto, Chiara, Brendan Harnoys Vannier, Borislava Mircheva, David de Padua, and Hélène Poirson. 2021. "Unconventional Monetary Policies in Emerging Markets and Frontier Countries," IMF Working Paper No. 2021/014.

Hillenbrand, Sebastian. 2021. "The Fed and the secular decline in interest rates," Manuscript, Harvard University.

Ihrig, Jane, Elizabeth Klee, Canlin Li, Min Wei and Joe Kachovec. 2018 "Expectations about the federal reserve's balance sheet and the term structure of interest rates," *International Journal of Central Banking* Vol. 14 No. 2.

International Monetary Fund. 2020 "Emerging and Frontier Markets: A Greater Set of Policy Options to Restore Stability", Chapter 2, *Global Financial Stability Report*, Washington, D.C., October.

International Monetary Fund. 2021. "Notes: Policy Dialogue on Asset Purchase Programs in Emerging Market Economies in Asia and Europe."

Kirti, Divya, Yang Liu, Soledad Martinez Peria, Prachi Mishra, and Jan Strasky. 2022. "Tracking Economic and Financial Policies during COVID-19: An Announcement-Level Database," IMF Working Paper No. 2022/114.

Kuttner, Kenneth N. 2018. "Outside the box: Unconventional monetary policy in the great recession and beyond," *Journal of Economic Perspectives*, 32(4), 121-46.

Laxton, Douglas and Chang Yong Rhee. 2022. "Implementing Scenarios-Based Conventional Forward Guidance with an Emphasis on Uncertainty," *forthcoming*.

Reis, Ricardo. 2022. "Steady Prices, Sustainable Debt," Finance and Development, 16-19.

Sever, Can, Rohit Goel, Dimitris Drakopoulos, and Evan Papageorgiou. 2020. "Effects of Emerging Market Asset Purchase Program Announcements on Financial Markets During the COVID-19 Pandemic," IMF Working Paper 20/292.

Summers, Lawrence. 2022. "We Are Still Headed for a Pretty Hard Landing,' Ex-Treasury Secretary Larry Summers Says," interviewed by Lisa Beilfuss, *BAR-RON'S*, June 16.

World Bank. 2021. "Asset Purchases in Emerging Markets: Unconventional Policies, Unconventional Times," Chapter 4, Global Economic Prospects.